This report is public

Budget Setting for 2024/25 and the Medium-Term Financial Strategy up to 2028/29

Committee	Council
Date of Committee	26 February 2024
Portfolio Holder presenting the report	Councillor Adam Nell Executive Member for Finance
Date Portfolio Holder agreed report	7 February 2024
Report of	Assistant Director of Finance (S151)

Purpose of report

To consider and approve the Budget Setting for 2024/25 and MTFS 2028/29 as per the recommendations.

1. Recommendations

The Council resolves to:

- 1.1 Have regard to the statutory report of the Chief Finance Officer (Section 25 report) at Appendix 3 in approving recommendations 1.2 1.9.
- 1.2 Approve the proposed Fees and Charges schedule for 2024/25 (Appendix 7) and statutory notices be placed where required.
- 1.3 Consider and note the Equality Impact Assessments of the Budget (Appendix 8 and 8b)
- 1.4 In relation to the Business Plan (Section 4.1) to approve:
- 1.4.1 The Business Plan set out in Appendix 1.
- 1.5 In relation to the Revenue Budget Strategy (Section 4.3) and Medium-Term Financial Strategy (MTFS) (Section 4.6) to approve:
- 1.5.1 The net revenue budget for the financial year commencing on 1 April 2024, as set out in Table 4.3.1, and further analysed in the Budget Book provided at Appendix 12.
- 1.5.2 The MTFS and Revenue Budget 2024/25 (Sections 4.3 and 4.6 respectively), including the Savings Proposals and Pressures included at Appendices 4 and 5 respectively.
- 1.6 In relation to Council Tax to approve:

- 1.6.1 An increase in the Basic Amount of Council Tax for Cherwell District Council for the financial year beginning on 1 April 2024 of £5, resulting in a Band D charge of £153.50 per annum.
- 1.7 In relation to the Capital Programme and related strategies (Section 4.4) to approve:
- 1.7.1 The Capital Bids and Capital Programme at Appendix 17 and 18 respectively.
- 1.7.2 The Capital and Investment Strategy 2024/25 (Appendix 19), including the Minimum Revenue Provision (MRP) Policy, and the revised 2023/24 MRP Policy (Appendix 20).
- 1.7.3 The Treasury Management Strategy, including the Prudential Indicators, and Affordable Borrowing Limit for 2024/25 (Appendix 21).
- 1.8 In relation to reserves (Section 4.5) to approve:
- 1.8.1 A minimum level of General Balances of £6.1m as supported by Appendix 15.
- 1.8.2 The Reserves Policy (Appendix 14).
- 1.8.3 The medium-term reserves plan described in Appendix 16.
- 1.9 In relation to the Pay Policy Statement approve:
- 1.9.1 The Pay Policy Statement, as required by the Localism Act 2010, detailed in Appendix 9.

2. Executive Summary

- 2.1 This report is the culmination of the Budget and Business Planning process for 2024/25 to 2028/29 and sets out the Executive's proposed Business Plan, Annual Delivery Plan, and related revenue budget for 2024/25, medium term financial strategy to 2028/29, capital programme to 2028/29 and all supporting policies, strategies, and information to recommend to Council.
- 2.2 The Council adopts a forward looking and anticipatory approach to its financial management, with the Peer Review acknowledging the Council is in a "strong position" regards its 2024/25 budget in the September 2023 Progress Review. The Council plans for, and continues to succeed in, encouraging and facilitating economic growth across the district. This success flows through to the Council's finances, reflected in the level of income received from business rates and the New Homes Bonus grant.
- 2.3 The Council has proactively monitored both the economic situation and Government announcements over the past 12 months and devised and implemented a budget and business planning strategy that has delivered within the constraints identified, consulting on a proposed balanced budget in November 2023. The Council was able to identify the risk of interest rate rises at an early stage, locking in low interest rates for all of its planned borrowing requirements, meaning only new borrowing requirements will need to be taken at higher rates.

2.4 The proposed net budget for the council is £27.0m, which is a decrease of £1.2m from 2023/24. The council plans to fund £0.6m of budget pressures and will deliver £1.8m of savings proposals and operational efficiencies as part of the 2024/25 budget. A Band D Council Tax of £153.50 is proposed for the year which is an increase of £5 compared to 2023/24. The Capital Programme for the period 2024/25 – 2028/29 is proposed to be £40.4m.

Implications & Impact Assessments

Implications	Commentary
Finance	The financial implications are set out in this report. The Council has a statutory duty to set a balanced budget and could be subject to intervention of the Secretary of State if it failed to do so. Members should be aware that Section 106 of the 1992 Local Government Finance Act applies to decisions made in accordance with this report. Accordingly, any member who is two months in arrears with Council Tax must declare the fact and may speak but not vote on any decision which involves budget setting, extending, or agreeing contracts or incurring expenditure not provided for in the agreed budget for a given year and could affect calculations on the level of Council Tax.
Legal	Michael Furness, Assistant Director of Finance 12 February 2024 The Council is legally required to set a balanced budget each year together with a requirement to produce a Revenue Budget under the various Local Government Finance Acts. The legal framework for which is set out in the main body of this report. Officers consider the recommendations will achieve this if approved by full Council. Section 65 of the Local Government Finance Act 1992 requires that the Council must consult persons or bodies appearing to it to be representative of persons subject to non-domestic rates in its area about the Council's proposals for expenditure (including capital expenditure) in the financial year. The Council must do this each year and do so before the budget decision making meeting (makes it calculations for the council tax requirement) in relation to the financial year.
	The statutory consultation outlined above has taken place alongside a more general consultation with the wider public on the draft budget and budget priorities. The savings proposals have been consulted upon as appropriate, and further consultations may be required prior to implementing certain proposals.
	Members must have regard to the s25 report of the s151 officer as to the robustness of the estimates made for the purposes of the calculations and the adequacy of the proposed financial reserves.

	 The Public Sector Equality Duty S149 (1) requires a Local Authority in exercise of its functions to have due regard to the need to: (a) Eliminate discrimination, harassment, victimisation, and any other conduct that is prohibited by or under this Act. (b) Advance equality of opportunity between persons who share a relevant protected characteristic and persons who do not share it. (c) Foster good relations between persons who share a relevant protected characteristic and persons who do not share it. Decision makers must keep the above requirements in mind when making decisions. Shahin Ismail, Interim Head of Legal Services, 14 February 2024 						
Risk Management	This report and its appendices present a balanced budget proposal, which mitigates the risk of not being compliant with the Local Government Finance Acts. The inherent risk around the Council's Financial Resilience is managed and monitored monthly by the Corporate Leadership Team, and the Executive Committee, through the Leadership Risk Register. Celia Prado-Teeling, Performance & Insight Team Leader, 14 February 2024						
Impact Assessments	Positive	Neutral	Negative	Commentary			
Equality Impact		x	 An initial analysis of all proposals was completed review the impact of savings and determine where mitigations would be required. An overarching impacts assessment (Appendix 8) was carried out consider any individual Equalities Impact Assessments plus combined impact of proposals for the budget. After assessing the proposed savings, we have determined that none of the proposals will have impact on residents within the protected characterist however, the proposal of "Charging for replacement be and caddies" could potentially impact a group within additional characteristics. 				
		This proposal could have an impact on those with a lower income, as per our internal procedures an Equalities Impact Assessment has been completed as part of the proposal to establish mitigating actions (Appendix 8b). Celia Prado-Teeling, Performance & Insight Team Leader, 14 February 2024					

	1		1		
A Are there any		Х			
aspects of the					
proposed					
decision,					
including how it					
is delivered or					
accessed, that					
could impact on					
inequality?					
B Will the		Х			
proposed					
decision have an					
impact upon the					
lives of people					
with protected					
characteristics,					
including					
employees and					
service users?					
Climate &				Climate and Environmental implications are included in	
Environmental				section 4.7 of this report.	
Impact					
ICT & Digital				A budget of £0.350m has been included in the 2024/25	
Impact				capital programme to support the Council's digital	
				futures programme.	
Data Impact				N/A	
Procurement &				N/A	
subsidy					
Council	All				
Priorities					
Human				Irces have been involved in the budget setting process	
Resources	and	conf	irm th	hat relevant policies and procedures have and continue	
	to b	e foll	owed		
	Clai	re Co	ox, As	ssistant Director of Human Resources, 13 February 2024	
Property	Pro	perty	have	been involved in the budget setting process and	
	confirm that it is coordinating the property projects identified in the				
	report.				
			alah	Assistant Director Property, 13 February 2024	
O an and (a film of					
Consultation &	See	Арр	endix	10	
Engagement					

3. Background

3.1 This report is the culmination of the Budget and Business Planning process for 2024/25 to 2028/29 and sets out the Executive's proposed Business Plan, Annual Delivery Plan, and related revenue budget for 2024/25, medium term financial strategy to 2028/29, capital programme to 2028/29 and all supporting policies, strategies, and information to recommend to Council.

4. Details

4.1 Business Plan

- 4.1.1 The Council's Business Plan (Appendix 1) sets out its overarching strategic priorities:
 - Housing that meets your needs
 - Supporting on environmental sustainability
 - An enterprising economy with strong and vibrant local centres
 - Healthy, resilient, and engaged communities
- 4.1.2 These priorities are underpinned by an Annual Delivery Plan, which sets out the specific priorities and objectives for the year ahead. The Annual Delivery Plan informs the development of the annual budget and operational Service Plans for delivering council services. The Service Plans will set out the activities that each service will undertake to deliver against the annual delivery priorities. Ultimately, these activities will be reflected in the individual objectives of employees providing a clear 'golden thread' through the organisation for the delivery of the council's priorities.

4.2 **Chief Finance Officer's Statutory Report**

4.2.1 Under Section 25 of the Local Government Act 2003, the Chief Finance Officer is required to report on the robustness of the estimates made in determining the council tax requirement and on the adequacy of the proposed financial reserves. This assessment is set out in Appendix 3 of the report. Council is required to have due regard to this report in making their decisions on the budget.

4.3 **Revenue Budget Strategy**

Forecast Financial Outturn 2023/24

- 4.3.1 The Budget Planning Committee and the Executive regularly review the forecast outturn as part of the Performance, Risk and Finance report. The financial year 2023/24 has been a challenging year in continuing to deal with the ongoing impact of the Cost-of-Living Crisis whilst continuing to deliver council services.
- 4.3.2 The forecast outturn position as at 31 December 2023 is a balanced position after forecasting a number of transfers to reserves. The council anticipates that it will be remain in a balanced position at the year end and so the 2023/24 outturn should not impact on the council's reserves position. There are a number of savings proposals from 2023/24 which have not been fully delivered. Where this has been identified and there is an anticipated impact in future years, this has been taken into account within the budget proposals for 2024/25.
- 4.3.3 Managers have considered their current operational and financial performance when developing their future budget requirements and where necessary included growth pressures or proposed budget reductions as part of the budget setting process. These are described later in this report. The budget requirements and the changes requested by managers have been scrutinised by senior managers over a number of individual sessions allowing for challenge and consideration across the range of council budgets. This helps to ensure the proposals align with the council's objectives.

Net Cost of Services for 2024/25

4.3.4 Having reviewed the impact of prior years' financial information, the next step in setting a budget is to consider the "Net Cost of Services" which includes the costs and income streams directly attributable to service delivery and commercial activities. Table 4.3.1 summarises the draft budget for 2024/25 by directorate.

Directorate	Net budget 2024/25 £m
Communities	8.917
Resources	4.314
Chief Executive	5.355
Service Sub-total	18.586
Corporate Costs	4.293
Policy Contingency	4.108
Net Cost of Services	26.987

Table 4.3.1: Net Cost of Services

4.3.5 The largest proportion of the expenditure budget, excluding benefits payments, is spent on staffing (33 percent of gross expenditure).

- 4.3.6 Service income streams that are assumed within the net cost of services include fees and charges (e.g. planning fee income, income from car parks, licences etc.), service specific grants and rental income from all council-owned properties. For information on categories of Income and Expenditure, please see Appendix 6 for a summary by type of expenditure and Appendix 12 for more detail at a Directorate level.
- 4.3.7 A thorough review of service levels and budgets has taken place and savings identified at Appendix 4 that will allow the Council to operate within the level of resources that it anticipates will be available to it in 2024/25. Full monitoring of the savings programme will take place throughout 2024/25.

Budget Proposals (Pressures, and Savings)

Directorate Budget Pressures

4.3.8 The Council has identified new budget pressures of £0.794m for 2024/25 and a further £0.016m of savings non-delivery. Budget Pressures funded on a one-off basis in 2023/24 have fallen by (£0.222m) resulting in an overall increase in budget pressures of £0.588m. The full schedule of existing and new pressures can be seen at Appendix 5. Table 4.3.2 summarises the Pressures which have been included within the Net Cost of Services.

Table 4.3.2: Pressures

Directorate	2024/25 £m	2025/26 £m	2026/27 £m	2027/28 £m	2028/29 £m	Ongoing Impact £m
Communities	0.462	(0.163)	0.172	(0.093)	0.001	0.379
Resources	0.287	(0.063)	0.000	0.000	0.000	0.224
Chief Executive	(0.161)	(0.066)	0.000	0.000	0.000	(0.227)
Total New Pressures	0.588	(0.292)	0.172	(0.093)	0.001	0.376
Prior Year Pressures	(0.222)	0.013	0.171	0.001	0.000	(0.037)
Savings Non- delivery	0.016	0.001	0.001	0.001	0.001	0.020
New Pressures	0.794	(0.306)	0.000	(0.095)	0.000	0.393
Total Pressures	0.588	(0.292)	0.172	(0.093)	0.001	0.376

Savings Proposals

- 4.3.9 In total, savings of £1.807m are proposed for 2024/25, of which £0.286m were previously planned and £0.300m are new savings proposals. As part of the council's commitment to fulfil its best value duty by delivering value for money, and through a process of continuous improvement and service transformation, operational efficiencies of £1.221m have been identified for 2024/25. These do not have an impact on service delivery or impact Cherwell residents and so were not included in the public consultation. In December 2023, the council consulted on £0.300m new savings proposals. After receiving consultation responses and considering the level of resources available to it following the Local Government Finance Settlement, the council has not amended its savings proposals. The full schedule of savings can be seen at Appendix 4.
- 4.3.10 The council invited residents and local businesses to give their views on its budget saving proposals for 2024/25 between 24 November 2023 and 24 December 2023. This opportunity was widely promoted through a multifaceted communications campaign. During the consultation period 202 respondents took the time to give us their views (165 more than last year). The council is grateful to everyone that took the time to learn more about its budget proposals and particularly those that provided their views on them. After reviewing the savings proposals and considering consultation responses no changes are proposed to the savings proposals.
- 4.3.11 Table 4.3.3 provides a breakdown of how the total savings of £1.807m for 2024/25 are allocated across the Directorates.

Table 4.3.3: Total Efficiencies and Savings Proposals

Directorate	2024/25 £m	2025/26 £m	2026/27 £m	2027/28 £m	2028/29 £m	Ongoing Impact £m
Communities	(1.141)	0.173	(0.002)	(0.002)	(0.002)	(0.974)
Resources	(0.400)	(0.160)	(0.137)	(0.101)	(0.100)	(0.898)
Chief Executive	(0.266)	(0.055)	(0.065)	(0.010)	0.010	(0.386)
Total Savings Proposals	(1.807)	(0.042)	(0.204)	(0.113)	(0.092)	(2.258)
Prior Year Savings	(0.286)	(0.226)	(0.203)	(0.112)	(0.091)	(0.918)
New Efficiency Savings	(1.221)	0.184	(0.001)	(0.001)	(0.001)	(1.040)
New Savings	(0.300)	0.000	0.000	0.000	0.000	(0.300)
Total Efficiency and Savings Proposals	(1.807)	(0.042)	(0.204)	(0.113)	(0.092)	(2.258)

4.3.12 All of the pressures and savings proposals are included in the proposed budget for 2024/25 which would allow a balanced and legal budget to be set.

Corporate Updates

Inflation

4.3.13 The council has provided for inflation on pay, contracts, and fees and charges within the budget. It assumes that there will be 5 percent pay awards in the two years to 2025/26. In the remaining three years of the MTFS period pay awards are assumed to increase at 2.5 percent annually. Contract inflation had been provided for at 6 percent in 2024/25 in the February 2023 MTFS with ongoing provision in future years at 2 percent. Fees and charges have been reviewed and increased by around 10% for 2024/25 (where the fee is set by the council) to reflect cost recovery and are then assumed to increase by 2 percent annually. A schedule of proposed fees and charges is set out at Appendix 7.

Castle Quay

- 4.3.14 Castle Quay development was part of a long-term wider Banbury regeneration project approved by the Executive on 4 December 2017. The Castle Quay development forecasts income generation across the MTFS period. The latest MTFS forecast takes into consideration:
 - The current outturn forecasts for 2023/24
 - The post pandemic economic climate
- 4.3.15 As a result, the 2024/25 budget remains in line with the 2023/24 MTFS. This is a prudent assumption as the Council does not want to include forecasts about new lease agreements being put in place prior to them being agreed; they can be difficult to accurately estimate both when they will be put in place and the value of the rental income that will be agreed.

- 4.3.16 Despite the prudent assumptions around Castle Quay and the finances, the Council does have exciting new plans around the development of Castle Quay. The Council has agreed plans to move its main administrative base from Bodicote and into Castle Quay. It is envisaged that this move will bring significant benefits to the Council, Castle Quay, and Banbury Town Centre itself including:
 - Anticipated reduction in annual running costs of the main administrative headquarters
 - Creation of a modern work environment
 - A central location improves access for staff and residents
 - Increased footfall from staff and visitors throughout Castle Quay and Banbury town centre, helping to encourage other businesses to locate in Banbury town centre and Castle Quay.
- 4.3.17 Additionally, the Council continues to be in discussions with a number of organisations around letting vacant spaces within Castle Quay at commercial rates. These potential tenants would help to further the Council's vision to use Castle Quay as a mixed-use facility to help with the ongoing regeneration of Banbury town centre, leading to additional footfall within Banbury.

Executive matters

- 4.3.18 Executive matters includes non-service costs including borrowing costs, interest receivable, contributions to and from reserves and a Policy Contingency budget. The Executive Matters budget also includes non-ringfenced general grants.
- 4.3.19 The impact of the cost-of-living crisis has continued to have a significant impact on the finances and services of the council in 2023/24. As it is unclear what the impacts of the economy will be in 2024/25 the council has continued with a Policy Contingency in 2024/25 of £1.1m linked to market risk. This contingency is to protect the council in case it suffers losses of income or increases to contract costs compared to the normal budget position.
- 4.3.20 In addition, the council has set aside an inflation contingency and a general contingency. Table 4.3.4 shows the provisions that have been made in the Policy Contingency budget:

Table 4.3.4: Contingencies

Policy Contingency	2024/25 £m
Inflation Contingency	2.172
Market Risk	1.100
General Contingency	0.836
Total	4.108

4.3.21 Table 4.3.5 below shows the movement from the approved 2023/24 budget to the draft budget for 2024/25.

Directorate	2023/24 Budget	Pressures	Savings Proposals	Capital Impact	Corporate Changes	Use of Reserves	Grants	Inflation	2024/25 Budget	Change %
	£m	£m	£m	£m	£m	£m	£m	£m	£m	
Chief Executive	5.647	(0.161)	(0.266)	0.010	(0.013)	(0.066)	0.000	0.204	5.355	-5%
Communities	9.931	0.462	(1.141)	(0.065)	(0.205)	(0.189)	0.000	0.124	8.917	-10%
Resources	4.669*	0.287	(0.400)	0.000	(0.167)	(0.090)	0.000	0.015	4.314	-8%
Exec Matters	3.695	0.000	0.000	0.178	0.452	0.462	(0.494)	0.000	4.293	21%
Policy Contingency	4.341	0.000	0.000	(0.072)	(1.425)	0.000	0.000	1.264	4.108	-11%
2024/25	28.283	0.000	0.000	(0.072)	(1.423)	0.000	0.000	1.204	4.100	-11/0
Budget	*	0.588	(1.807)	0.051	(1.358)	0.117	(0.494)	1.607	26.987	-5%
% Increase		+2.1%	-6.4%	+0.2%	-4.8%	+0.4%	-1.7%	+5.7%	-4.6%	

Table 4.3.5: Budget Movement from 2023/24 to 2024/25

*Adjusted by £0.110m of grant which is now rolled up in Revenue Support Grant which had been budgeted as income to the service. This has the effect of increasing the net budget requirement but is matched by a corresponding increase to Funding, maintaining a balanced position.

4.3.22 Corporate Changes reflect policy changes which have already been approved by the Executive, such as increasing the fees for Garden Waste which will result in savings in 2024/25. As decisions have already been taken these did not need to be consulted on.

Council Financing

4.3.23 In addition to the fees and charges income streams and grant funding recorded in the Net Cost of Services, the council funds the balance of its activities from the following sources:

Business Rates Retention

- 4.3.24 Under the business rates retention scheme, 50 percent of the business rates collected is retained locally and shared between the council (40 percent) as the billing authority, and Oxfordshire County Council (10 percent) as the major precepting authority, the remaining 50 percent goes to central government.
- 4.3.25 The council, as the billing authority, is required to notify the Secretary of State and major precepting authorities the forecast amount of business rates collectable during the year before the beginning of a financial year.
- 4.3.26 The council sets its business rates income budget based on the following:
 - The Government deducts a tariff on business rates collected by the council as a way to nationally redistribute business rates collected based on need.

- A levy is also deducted by the Government on growth in business rates above the baseline set in 2013/14 determined by the Government.
- The council has entered a pooling arrangement with the other councils in Oxfordshire to ensure that the majority of this growth is retained within the county. The council is able to retain an element of this "pooling benefit".
- The council must also take account of the estimated surplus/deficit on its business rates income in 2023/24. This compares the level of business rates expected to be collected in 2023/24 with the estimate it made when setting the budget for 2023/24.
- Section 31 Grants are paid to compensate the council for government changes to the business rates policy which has resulted in the council generating lower business rates income than it otherwise would have done.
- 4.3.27 The resources retained by the council from business rates are summarised in Table 4.3.6.

Business Rates Breakdown	2024/25 £m	2025/26 £m	2026/27 £m	2027/28 £m	2028/29 £m
Business Rates	(45.458)	0.631	(7.539)	(2.688)	(2.914)
Business Rates Deductions	40.835	5.694	1.512	1.766	1.922
Business Rates Pooling Gain	(1.800)	1.800	0.000	0.000	0.000
Business Rates Collection Fund (Surplus) / Deficit	(0.350)	0.350	0.000	0.000	0.000
S31 grants	(9.193)	2.171	5.332	(0.030)	(0.034)
Business Rates Reset – Adjustment for 3-year transition period	0.000	(7.199)	3.599	3.599	0.000
Grand Total	(15.966)	3.447	2.904	2.647	(1.026)

Table 4.3.6: Resources retained from business rates related income

Movements from 2025/26 onwards are annual incremental changes from the previous year

- 4.3.28 Any variance between the actual business rates income billed and accounted for compared to the NNDR1 estimate at the beginning of the year is managed through the Collection Fund.
- 4.3.29 It is estimated that there will be a Collection Fund surplus on business rates of (£0.350m) which has been taken account of in setting the business rates income budget which is summarised in Table 4.3.7 below.

Table 4.3.7: Business Rates (Surplus)/Deficit Calculation

Business Rates (Surplus)/Deficit	2024/25 £m
2022/23 deficit	1.408
2023/24 (surplus)	(3.578)
Contribution to Business Rates Equalisation Reserve	1.819
Business Rates (Surplus)/Deficit	(0.350)

Other Grants

Grants supporting the Net Cost of Services:

- 4.3.30 New Homes Bonus (NHB): The council expects to receive £1.4m in 2024/25 comprising a payment for 2023/24, but all legacy payments from the scheme are complete. It is not known how the Government intends to replace this regime; a consultation on the future of NHB is expected, but it is not yet clear when this will be issued. With the Business Rates reset expected to be delayed until 2025/26, this payment is currently forecast to drop out in 2025/26.
- 4.3.31 Revenue Support Grant (RSG): Due to the roll forward of funding, the council expects to receive £0.3m in 2024/25 which has increased in line with inflation compared to last year. RSG is then also expected to be zero beginning in 2025/26.

Grant Funding within the Net Cost of Services:

- 4.3.32 The Government announced that they would continue the Funding Guarantee Grant for 2024/25 to ensure that the council did not suffer a reduction in the allocations of funding received from Government. The council will receive £3.5m from this grant.
- 4.3.33 The council also receives ringfenced grants for specific purposes. These are allocated directly to the Directorates to be spent in line with the grant conditions. A breakdown of all government grant income assumed within the budget is at Appendix 13.

Council Tax

- 4.3.34 The council tax requirement of the council for 2024/25 is £9.061m and the tax base has been set at 59,027.2. A £5 increase to the rate of council Tax has been assumed: from £148.50 to £153.50. This is the maximum increase the council can propose, without the need to hold a referendum.
- 4.3.35 The council has considered the amount of council tax that it anticipates it will collect in 2023/24 compared to the estimate it made when setting the 2023/24 budget. The council expects there to be a surplus to be taken into account of (£0.257m).

Table 4.3.8: Breakdown of Council Tax Income

	£m
Council Tax (Surplus)/Deficit	(0.257)
Council Tax Requirement	(9.061)
Council Tax Income	(9.318)

4.3.36 The budget for 2024/25 therefore is balanced by these sources of funding as demonstrated in Table 4.3.9.

Table 4.3.9: Financing of Net Cost of Services 2024/25

Full Budget	£m
Net Cost of Services	26.987
Financed by:	
Revenue Support Grant	(0.328)
Council Tax	(9.318)
Business Rates	(15.966)
New Homes Bonus	(1.375)
Balance	0.000

4.4 **Capital and Investment Strategy**

- 4.4.1 The Capital and Investment Strategy is included at Appendix 19 and reflects the requirements of the Prudential Code including for the S151 to report explicitly on the deliverability, affordability and risks associated with the Strategy.
- 4.4.2 The Capital and Investment Strategy aims to set a clear framework for capital decision making alongside the council's Business Plan, vision, and priorities. The Capital Strategy is closely aligned with the council's service plans, asset review and regeneration plans. It also includes the council's Minimum Revenue Provision (MRP) Policy.
- 4.4.3 A review of the Minimum Revenue Provision policy has been completed in 2023/24, and as a result the policy for 2024/25 changes the method used for calculation of MRP. The Council has been using a straight-line approach where MRP is charged in equal instalments over the useful life of the asset. The new method would instead charge on an annuity approach, which aims to profile the MRP charge in a way that the present value of all future payments is equal. This approach distributes the charge more fairly over the charging period by considering the time value of money. For the full details of the new approach and the reasons the Council is changing approach please see the MRP policy at Annex A of the Capital and Investment Strategy in Appendix 19.
- 4.4.4 It is proposed that the MRP policy for 2023/24, which was agreed in February 2023, also be amended to reflect the revised method (Appendix 20).
- 4.4.5 Within the Investment strategy upper limits are set on the loans and share capital with subsidiaries that the council can hold. Since the strategies were scrutinised by the Account, Audit & Risk and Budget Planning committees, the limit on share capital has been increased by £10m to allow for a potential increase in the equity investment in Crown House, subject to the approval of a business case.

Capital Programme

- 4.4.6 The capital programme sets out a plan for expenditure between 2024/25 and 2028/29. It forms an integral part of the council's core activity and is an important part of the MTFS.
- 4.4.7 Capital expenditure can be funded from Revenue, Capital Receipts, Capital Grants, Internal or External Borrowing. External Borrowing is used to manage

the cashflow requirements of the council and, whilst it is used to finance the capital programme, it is not linked to individual projects. Details of the council's expected borrowing for 2024/25 are included in the Treasury Management suite of strategies which are scrutinised by the Accounts, Audit and Risk Committee (AARC) and included in Appendix 21. These were reviewed in draft form and were recommended to the Executive at the AARC meeting on 17 January 2024.

4.4.8 Table 4.4.1 below details the new capital expenditure proposed for 2024/25 (detailed proposals can be found in Appendix 17). Where these result in a revenue cost or saving, these have been adjusted for in the Net Cost of Services. A list of all projects in the full capital programme (£24.3m in 2024/25, including £5.7m of forecast reprofiling from 2023/24) is set out in Appendix 18. The financial implications of these are incorporated into the MTFS.

Directorate	2024/25 Total	2025/26 £m	2026/27 £m	2027/28 £m	2028/29 £m	Total Project Cost £m	External Funding £m	Balance to be funded by borrowing £m
Chief Executive	2.280	0.000	0.000	0.000	0.000	2.280	(2.248)	0.032
Communities	0.175	0.125	0.125	0.125	0.125	0.675	0.000	0.675
Resources	0.430	0.000	0.000	0.000	0.000	0.430	0.000	0.430
Total Capital Programme	2.885	0.125	0.125	0.125	0.125	3.385	(2.248)	1.137

Table 4.4.1 – Capital Bids 2024/25 through to 2028/29

- 4.4.9 Since 2015/16, the council has incurred significant capital expenditure that has been temporarily financed by internal borrowing (cash received in advance of expenditure) and external borrowing (debt). Borrowing is seen as a temporary source of finance. The extent to which the council has needed to borrow is reflected in the Capital Financing Requirement (CFR) which is a direct measure of the amount of capital outlaid but not financed by grants, capital receipts or revenue resources.
- 4.4.10 To get an indication of the council's overall capital health, it is useful to examine the ratio of the CFR to the council's total capital asset value and the extent to which the value of these assets could clear the debt through asset disposals, if this became necessary. Capital asset values and the CFR are shown in Table 4.4.2

Capital Health (£m)	2017/18	2018/19	2019/20	2020/21	2021/22	2022/23
Capital Financing Requirement	134.9	148.2	179.2	224.8	242.1	238.6
Long-Term Assets (as per statement of accounts)	267.8	253.6	275.8	298.6	288.2	288.8
CFR to Long-Term Asset Ratio	50%	58%	65%	75%	84%	83%

Table 4.4.2 – Capital Health Overall in £ millions

- 4.4.11 As of 31st March 2023, the council's CFR amounted to 83 percent of the value of its total capital worth. Figure 4.4.3 shows how this has changed since the council began borrowing to fund its capital programme and a forecast of how the CFR reduces to 2064.
- 4.4.12 It is important to recognise that Local Government capital investments are a longterm commitment and the extent to which future revenue budgets and taxpayers contribute to the financing of the investments depend on the useful lives of the assets invested in.

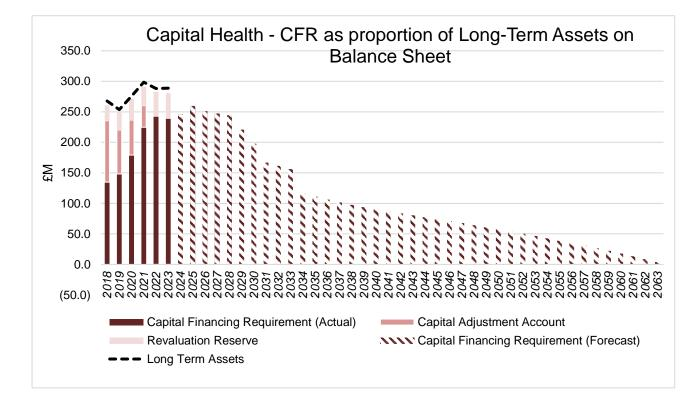


Figure 4.4.3 – Capital Health

- 4.4.13 The Council's capital assets are comprised of fixed assets, such as property, and financial assets, such as loan and share capital. Fixed assets and long-term financial assets are less liquid than treasury management investments, as loans and share capital have contractual arrangements and agreed repayment profiles in place, whilst property is utilised in the delivery of corporate priorities. It is important that the council continues to monitor the repayment profiles of loans and valuation of its property assets to ensure that the council can cover its debt obligations through asset sales if required to do so (e.g., in the unlikely event that PWLB refinancing of loans becomes unavailable).
- 4.4.14 The council primarily holds its capital assets to deliver service objectives, such as economic regeneration and local housing, alongside generating income to support the revenue budget. With national trends in operational and investment property showing a decline in book value, it is important to continue to monitor the CFR to long-term asset ratio to consider appropriate next steps if the council's need to borrow (CFR) exceeds the total value of its capital assets. Table 4.4.2 demonstrates that as at 2022/23 the overall value of the council's assets exceeds the capital financing requirement of the council.

- 4.4.15 Actions the council is taking to reduce the CFR include the setting aside of prudent levels of revenue resources (MRP) to repay existing borrowing and using capital grants and receipts to finance new projects wherever possible, keeping future borrowing requirements to a minimum. Based on current forecasts, the CFR is expected to reduce by 30% by 2031 and be cleared by 2064 assuming no further additions to the programme are made. This is mainly due to the effects of MRP in reducing the Council's need to borrow, and principal repayment of capital loans and share capital investments by the Council's subsidiary company Graven Hill.
- 4.4.16 Where borrowing for capital has been deemed necessary to deliver against service objectives or, for example to comply with health and safety regulations, financing costs (revenue expenditure) are incurred by the council. These can be medium to long-term in nature, depending on the useful lives of the assets purchased. Projects financed by borrowing incur a Minimum Revenue Provision (MRP) charge to the revenue account which is made in line with the council's MRP policy and with due regard to government guidance. The council also incurs interest on the borrowing it has taken.
- 4.4.17 Prudential Indicators are set each year to evaluate the affordability of the capital programme and assist the council in consideration of whether the levels of debt taken to support its capital ambitions are also prudent and sustainable. More details on this can be found in the Council's Capital Strategy and Treasury Management Strategy appended to this budget report.
- 4.4.18 A summary of these indicators is provided in table 4.4.4 below. It is important the council continues to monitor these indicators such that it can identify when its capital plans may become unsustainable, e.g., because of unaffordable rises in the cost of borrowing or a loss of service investment income.

Prudential Indicator	2022/23	2023/24	2024/25	2025/26	2026/27
Prudential indicator	Actual		Forecast	Forecast	Forecast
Capital Financing Requirement	£238.6m	£246.1m	£254.0m	£248.7m	£246.4m
Annual Minimum Revenue Provision	£4.9m	£3.7m	£5.5m	£4.7m	£4.9m
Financing Costs as a proportion of the Net Expenditure Budget (A)	37%	27%	38%	45%	54%
Service Investment Income as a proportion of the Net Revenue Stream (B)	40%	36%	39%	60%	70%
Affordability Ratio (A-B)	-3%	-9%	-1%	-15%	-16%

Table 4.4.4 – Prudential Indicators Summary

4.4.19 The final ratio, the Affordability Ratio, indicates the extent that the taxpayer will be impacted by the revenue cost of capital as a proportion of the Council's core funding. While the financing costs are significant, the council generates income within its services to support them. Budgeted interest and MRP represents 38 percent of the £26.9m net council Funding for 2024/25. When the council's total budgeted income, i.e., income generated from service activities and income from local taxation (excluding benefits payments) of £60.8m is compared to budgeted

Interest Payable and MRP on borrowing for capital purposes of £10.0m, the result is 17 percent. This demonstrates that the funding of interest payable and MRP is not entirely from Council Tax.

4.5 Reserves

- 4.5.1 Reserves are held to ensure the council can manage and mitigate current and future risk and spending plans. The council has carried out a review of its reserves requirements as part of the Budget and Business Planning Process and continues to follow its reserves policy attached at Appendix 14. This has enabled the council to hold larger, more strategic reserves, rather than smaller earmarked reserves and allows the council to use its reserves in a more flexible manner. The council will regularly review its level of reserves to ensure they remain adequate and appropriate and will continue to be monitored throughout 2024/25.
- 4.5.2 Table 4.5.1 below shows a summary of the forecast reserves position for 2024/25 to 2028/29. The final outturn position for 2023/24 will be reported to the Executive in June 2024 and the Accounts, Audit and Risk Committee in May 2024, as part of the council's Statement of Accounts. Appendix 16 provides a breakdown of the proposed use of reserves for 2024/25 and an estimate of how reserves are currently expected to be used to 2028/29.

Reserve Category	Forecast Balance 1 April 2024 £m	2024/25 £m	2025/26 £m	2026/27 £m	2027/28 £m	2028/29 £m	Expected Balance 1 April 2029 £m
General Balances	(6.150)	0.000	0.000	0.000	0.000	0.000	(6.150)
Earmarked Reserves	(26.681)	(0.776)	(0.674)	(1.176)	(1.226)	(1.226)	(31.759)
Revenue Grants	(2.297)	0.898	0.007	0.007	0.007	0.007	(1.371)
Sub-total Revenue Reserves	(35.128)	0.122	(0.667)	(1.169)	(1.219)	(1.219)	(39.280)
Capital Reserves	(7.389)	3.250	0.000	0.000	0.000	0.000	(4.139)
TOTAL RESERVES	(42.516)	3.372	(0.667)	(1.169)	(1.219)	(1.219)	(43.419)

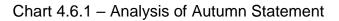
Table 4.5.1 – Forecast Use of Reserves

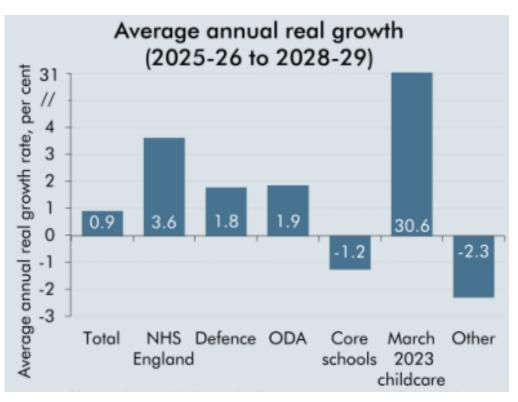
- 4.5.3 A risk assessment has been carried out on the level of general balances that the council holds which is detailed in Appendix 15. This sets out that the council should hold general balances of at least £6.129m.
- 4.5.4 It is the duty of the Section 151 Officer to ensure that the council retains reserves at a level which provides the council with financial resilience both in setting the budget for 2024/25 but also looking into the medium term and the MTFS. Reserves can be used for one-off expenditure but should not be used to finance ongoing council activities.

4.6 Medium Term Financial Strategy

Funding Reforms

- 4.6.1 The council expects that local government funding reforms will be implemented in the next Parliament as announced in the Local Government Finance Policy Statement on 5 December 2023. The final year of the 2021 Spending Review is 2024/25 so the Council is expecting a new Spending Review to be prepared in 2024 to indicate sector-wide spending levels in future years and in particular 2025/26.
- 4.6.2 As part of funding reforms, a reset of the Business Rates baseline is expected. This would impact the council significantly as the council has been consistently collecting income above the baseline and retaining 40 percent of that growth under the current retention scheme. The council is assuming a full reset (whereby all growth above the baseline is redistributed nationally) is introduced in 2025/26, but phased over a period of three years, which will significantly reduce the level of resource available to the council over that period. There are alternative options for how a reset could be implemented, e.g. partial or rolling, so the planning assumption is for a "realistic worst case" scenario.
- 4.6.3 Government funding of local authorities is based on an assessment of need. This assessment of need has not been fundamentally reviewed since 2013/14. The Government is expected to simplify the way need is determined and to make the formula more objective and transparent. However, until a consultation on proposed new arrangements is published by the Government there is no way to accurately forecast the impact. Therefore, the council has assumed the impact of its implementation is neutral within the MTFS and has been considered as part of the risk assessment of reserves.
- 4.6.4 In addition to funding reforms, the Office for Budget Responsibility's analysis of the Autumn Statement has highlighted that whilst plans for total Government spending are expected to increase in the next spending review period, that it is likely that funding for sectors such as local government (assumed to be within "other") will reduce in real terms as demonstrated by the chart below.





Source: Office for Budget Responsibility, Economic and fiscal outlook, November 2023

MTFS Funding Gap

- 4.6.5 The MTFS, as presented in Table 4.6.1 below, represents the scenario where the business rates reset is introduced in 2025/26, but the impact is phased over three years rather than the entire impact be felt in 2025/26. The Council has reviewed previous consultations on business rates resets and believes this to be an appropriate "realistic worst case" planning assumption. Previous consultations have stated that the Government is not in favour of "cliff edge" reductions in funding. Additionally, informal conversations have indicated that the Government continues not to favour "cliff edge" reductions in funding. Planning on this basis is both prudent and sensible, without being overly optimistic, and ensures that the council can respond to any changes coming forward and remain financially sustainable.
- 4.6.6 Previously the Government has consulted on "rolling resets" as its preferred approach. This could result in one year's growth being taken centrally, but resources available to the Council being replaced by a future year's growth. Whilst this is a model that the Council can continue to lobby the Government on introducing but is not certain enough for it to be the main planning assumption of the Council.
- 4.6.7 It is important to note that 2024/25 reflects a balanced budget but it should be acknowledged that there are both planned contributions to and uses of one-off funds from some earmarked reserves. The net use of reserves in 2024/25 is shown above in Table 4.5.1 (£3.4m including use of capital reserves). A full schedule of the use of reserves can be found in Appendix 16. For 2025/26 an ongoing funding gap has been identified, which increases through to 2027/28, and the council has established a strategy that will shape how it looks to review

opportunities to reduce this gap and balance the budget in 2025/26 and future years.

- 4.6.8 Table 4.6.1 below sets out the council's future funding estimates. There remains much uncertainty regarding this position over the medium term with the expected funding reforms. However, estimates are based on the most recent information available from the Government which forecasts the effects of these changes to be in the equivalent to a 41 percent reduction in net funding. This is a result of:
 - The assumption that the business rates baseline is reset in 2025/26, phased over three years, and growth at 1 percent thereafter (the council has grown business rates significantly in recent years and this baseline reset results in the council losing the benefit of this retained growth)
 - the phasing out of New Homes Bonus, with a one-off payment in relation to growth in 2023/24 payable in 2024/25; the Government has previously said it will consult on a replacement NHB scheme, but it is unclear what the financial benefit will be for the council at this stage. Therefore, to be prudent the Council is not assuming any resources in future years from NHB.
 - Time limited grants announced by the Government for the 2024/25 financial year of Services Grant and Funding Guarantee Grant will not be received in 2025/26 or beyond. This is the prudent assumption as no commitment has been made to these (or similar/replacement) funding streams continuing in the future.
 - the cessation of core Revenue Support Grant (RSG), Council Tax increases of £5 per annum with on average 1.2 percent annual growth of the Council Tax base from 2024/25.
 - Other than in relation to the business rates reset, no assumptions have been made that the council will receive any transitional finance support.
 - Taken together, the fallout of New Homes Bonus and Time Limited grant funding identified above is assumed to approximate the annual 2.3% real terms reduction in funding that will be required on average by non-protected services as well as any implications from the Fair Funding Review.
- 4.6.9 The MTFS indicates that, with all of the assumptions around national funding changes, Cherwell will have a gap between its net budget requirement and its funding as shown in Table 4.6.1 below. This is further analysed by gross and net budget by directorate in Appendix 11. It should be noted that other than the high-level analysis of funding in Chart 4.6.1 there is no other information available from Government announcements to give an indication of funding levels for 2025/26 and beyond. Therefore, the future resource levels in the MTFS are best estimates but have been developed within significant levels of uncertainty.
- 4.6.10 Table 4.6.1 below also does not attempt to forecast the outcome of any future spending reviews for local government as these will be based on political priorities at the time. The council, along with our peers across all tiers of local government, will need to provide evidence and arguments about the totality of funding for the council services. The council has always taken an active role in these reviews and will continue to do so both on an individual council basis but also through our professional bodies and professional peer groups including the District Council Network (DCN), the Local Government Association (LGA) and SDCT (Society of District Council Treasurers).

MTFS Movements	2024/25	2025/26	2026/27	2027/28	2028/29
	£m	£m	£m	£m	£m
Base budget b/f	28.284	0.000	0.000	0.000	0.000
Service Pressures	0.588	(0.292)	0.172	(0.093)	0.001
Service Savings	(1.807)	(0.042)	(0.204)	(0.113)	(0.092)
Capital Impact	0.051	0.097	0.035	0.118	0.116
Corporate changes	(1.359)	(3.317)	0.778	0.469	0.066
Inflation	1.607	1.226	0.541	0.560	0.525
Use of reserves	0.117	0.749	0.472	0.050	0.000
Additional government grants	(0.494)	3.487	0.000	0.000	0.000
Net Budget Requirement	26.987	1.908	1.794	0.991	0.616
Revenue Support Grant	(0.328)	0.328	0.000	0.000	0.000
Council Tax	(9.318)	(0.149)	(0.404)	(0.440)	(0.452)
Business Rates	(15.966)	3.447	2.904	2.647	(1.026)
New Homes Bonus	(1.375)	1.375	0.000	0.000	0.000
Total Income	(26.987)	5.001	2.500	2.207	(1.478)
Funding Gap / (Surplus)	0.000	6.909	4.294	3.198	(0.862)

Table 4.6.1: MTFS 2023/24 – 2027/28 (year on year change)

How the MTFS gap is planned to be addressed

4.6.11 The council has developed a strategy to meet the challenges highlighted in the MTFS if funding reductions are implemented as described in paragraph 3.5.8. Whilst the council will develop plans for scenarios that include a full business rates reset phased over three years, it will continue to lobby the Government for a rolling reset to be introduced. It will put forward the case that council's such as Cherwell that have embrace the Government's Business Rates Retention reward scheme should not be disadvantaged following its success in delivering business growth and associated benefits to service delivery. Implementation of savings plans developed will not take place until it is clear that the savings must be achieved. Approaches the council will adopt to identify savings will include:

Prioritisation

4.6.12 Services will be broken down into specific work units which have been mapped to the strategic priority they most apply to (support services will be identified separately as support). Therefore, we can map how much the council spends of its revenue budget on each priority. Similarly in setting the 2024/25 budget, all capital schemes are being mapped to the priority that they link most closely to. The budget and Business Plan will then be developed in conjunction to maximise the ability to deliver the priorities of each council within the level of resources available to it.

- 4.6.13 Services will be prioritised according to the level of contribution each has to the delivery of the priorities of the Council. Those services that have the highest level of contribution will be transformed initially to identify what level of savings can be generated without impacting significantly on service levels. Transformational savings identified in the higher priority services will then be able to minimise the service reductions that will be required in the services that contribute less to the delivery of the priorities of the Council. The intention of the Transformation Programme is to maximise the number of services that the Council is able to provide to our residents and businesses.
- 4.6.14 As the Council transforms and understand the future size and shape that it will become, the support services will also need to be assessed so that they are "right sized" for the functions the Council provides.

Transformation

4.6.15 Cherwell has developed a Transformation Strategy, which is summarised below, to help the council redesign its services to deliver them in a more efficient way within the resources available to the council. The vision of the Transformation Strategy is:

"To be the best version of ourselves possible – modern, agile, lean, financially future proof and providing the services that matter most and add the most value in delivering better outcomes for our communities."

- 4.6.16 The objectives of transformation have been identified as:
 - To embed the foundations necessary to create a sustainable future for the council and its communities.
 - To protect the services that can significantly improve the health and wellbeing of our communities and support our most vulnerable residents.
 - To unlock the potential of our services to become the best versions of themselves possible and to make the best use of the resources and technology available to them.
 - To create the capacity needed to continue delivering our future aspirations and better outcomes for our communities through removing inefficiencies and providing value for money services.
 - To empower and inspire our staff to lead their service transformations as people will own what they create.
- 4.6.17 Transformation will be applied across all services of the council. This will ensure that in the future they are provided in a joined-up way that maximises the delivery of the council's priorities within the resources available to the council.

Strategic cross-cutting themes

4.6.18 Overlayed on the priority-based budgeting is the council's approach to the Strategic Cross-Cutting Themes (Transformation Programme). Strategic Cross-Cutting Themes allow the council to review its approaches thematically across its services rather than always considering service delivery on a silo basis. This view of the expenditure of the council helps identify organisational transformational opportunities which might not present themselves so readily via a service-based budget approach. This analysis helps to shape the thinking for

the future design of our council, one that is affordable within the future funding envelope as set out in the MTFS.

- 4.6.19 Where Strategic Cross-Cutting Themes are able to identify transformational approaches to delivery, this will generate efficiency savings to the council that will allow it to invest in a larger proportion of its priority services. The identification of these opportunities shapes the Transformation Programme for the organisation.
- 4.6.20 The strategic cross cutting themes that the council will operate its transformation programme within are:
 - Staffing to ensure that our workforce have the skills and capabilities to deliver the services to our communities.
 - Property Assets considering the best way to deliver services and when it is
 effective to use property assets this will link to the council's Asset
 Management Strategy.
 - Finance ensure services are maximising income generation, are economically viable and delivering value for money.
 - Customers and Inclusion ensure that services are designed around the needs and preferences of the customers we serve, with an aim of making self-service the preferred choice.
 - Partnerships work in partnership that deliver advantages to all and align with the council's strategic objectives and priorities.
 - Digital prioritise automation of repetitive tasks and make services accessible to all.
 - Climate Action focus on reducing waste, reusing resources where possible and always looking for ways to reduce carbon emissions.

Savings Targets

4.6.21 If it is looking unlikely that all of the savings required will be identified, then services may be issued with a target number of savings to deliver from their budget which they have control over. So, for example where there are budgets which hold corporate costs in a service area, a savings target should not be applied to this.

Financial Resilience Assessment

- 4.6.22 CIPFA's Financial Resilience Index is designed to support and improve discussions surrounding local authority financial resilience. It shows a council's performance against a range of measures associated with financial risk, including the level of earmarked reserves and general balances. The Index is a comparative tool to be used to support good financial management and generate a common understanding of the financial position within authorities.
- 4.6.23 The index considers both the value of general balances and earmarked reserves compared to councils' net revenue budget. While earmarked reserves are held for specific purposes, they can be called upon to meet unexpected costs or provide short term funding to enable long term recovery plans to be put in place.
- 4.6.24 The publication of the Financial Resilience Index based on 2022/23 outturn data was shared with Chief Finance Officers in December 2023. This will be considered as part of the Chief Financial Officer's Section 25 statement for

Council on the adequacy of the proposed financial reserves and the robustness of the estimates for the purposes of the council tax calculations at Appendix 3.

4.7 Climate Action

- 4.7.1 In 2019, the council declared a climate emergency and committed to prioritising climate action in decision making. More recently, a climate action plan was approved that sets out what CDC needs to do to become a carbon net zero council by 2030, as well as to support the borough to reduce its emissions.
- 4.7.2 In developing budget proposals, services were asked to assess how their plans affected the council's ability to reduce its emissions from buildings, fleet, staff travel, purchased products and services (including construction) and to enable emission reductions at a district-wide level.
- 4.7.3 All of the proposals put forward were deemed by services to not impact the council's ability to meet our climate action.
- 4.7.4 The proposal to increase parking charges could reduce district-wide carbon emissions by encouraging drivers to walk, cycle or use public transport. Additional solar panels are proposed for council buildings to reduce our energy consumption.

5. Alternative Options and Reasons for Rejection

5.1 It is a legal requirement to set a balanced budget and the recommendations as outlined set out a way to achieve this. The following alternative option has been identified and rejected for the reasons set out below.

Option 1:

To reject the current proposals and make alternative recommendations. Members will not be aware of the medium-term financial forecast or implications of alternatives if they choose to take this option.

6. Conclusion and Reasons for Recommendations

6.1 This report provides information around the various building blocks that make up the proposed budget for 2024/25 and beyond, allowing members to consider and scrutinise the elements of the budget and provide advice and guidance to council to help further shape both budget setting for 2024/25 and the MTFS up to 2028/29.

Decision Information

Key Decision	N/A
Subject to Call in	N/A
If not, why not subject	N/A
to call in	
Ward(s) Affected	All

Document Information

Appendices	
Appendix 1	Business Plan
Appendix 2	Annual Delivery Plan
Appendix 3	Chief Finance Officer's Section 25 Report
Appendix 4	Savings Proposals
Appendix 5	Revenue Pressures
Appendix 6	Budget Summary
Appendix 7	Fees and Charges Schedule
Appendix 8	Overarching Equality Impact Assessment
Appendix 8b	Equality Impact Assessment – Environmental Services Bin Charges
Appendix 9	Pay Policy Statement
Appendix 10	Consultation Report
Appendix 11	Gross Service Budget, Income, Net Budget, and Future Years MTFS Changes by Directorate
Appendix 12	Budget Book
Appendix 13	Government Grants
Appendix 14	Reserves Policy
Appendix 15	Reserves Assessment
Appendix 16	Forecast Use of Reserves
Appendix 17	Capital Bids
Appendix 18	Capital Programme
Appendix 19	Capital and Investment Strategy
Appendix 20	Revised 2023/24 Minimum Revenue Provision Policy
Appendix 21	Treasury Management Strategy
Background Papers	None

Cherwell District Council

Reference Papers	Executive Report 5 February 2024: Budget Setting for 2024/25 and the Medium-Term Financial Strategy up to 2028/29
Report Author	Joanne Kaye, Head of Finance
Report Author contact details	joanne.kaye@cherwell-dc.gov.uk 01295 221545